

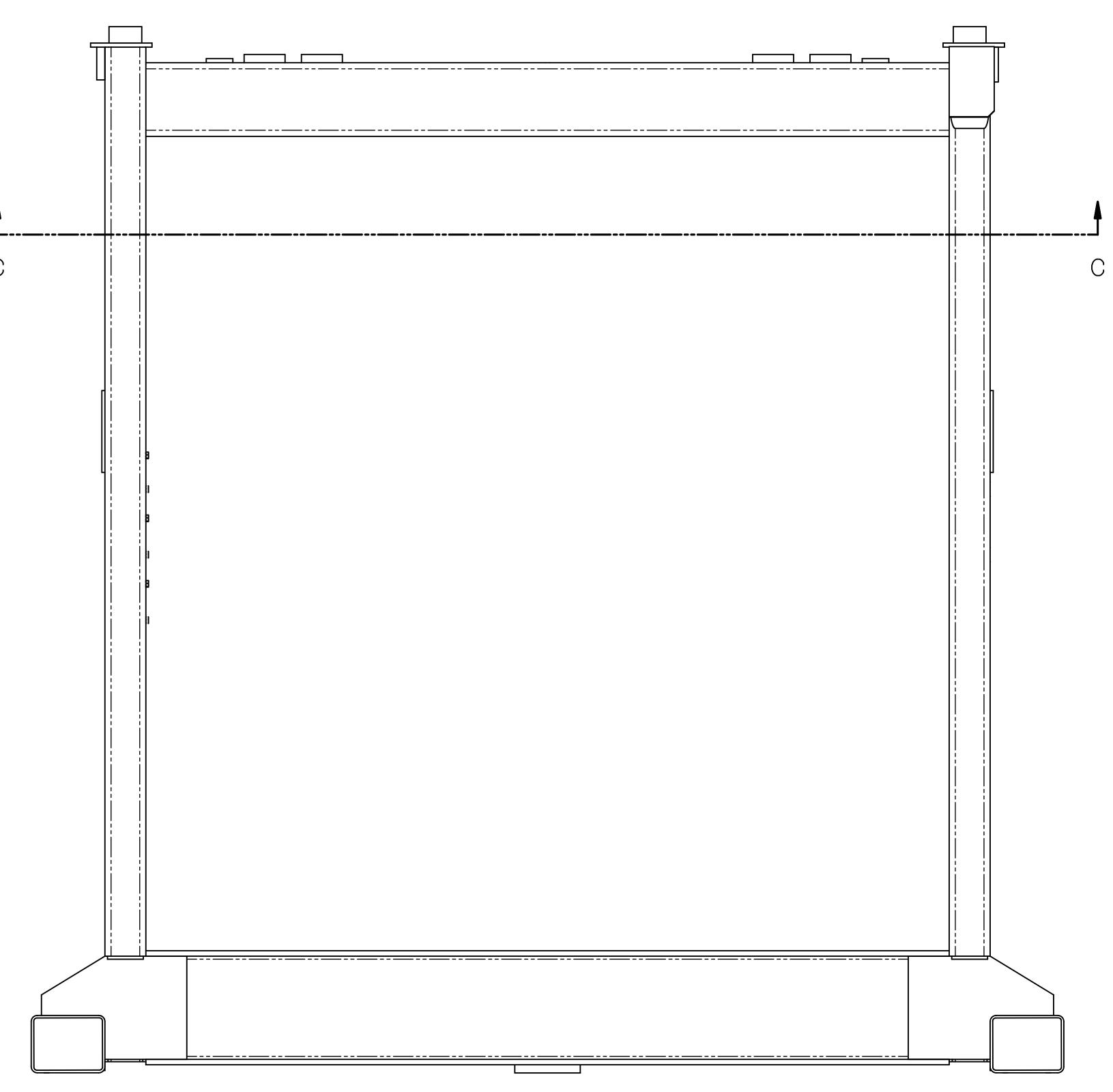
	1	
REVISION HIS DESCRIPTION O 6 ADDITIONAL H ADD 6 NUTS (ITEN HREADED HOLES TO F TOP TUBES, AD	HOLES TO BL, A 3) ADD 4 D UNDERSIDE	date/reviser 18APR23 /KAH
		G
	6X A Ø.62 THRU AL Ø1.25 THRU N WALL ONLY -4.12A	
	$-4.44 \text{\AA}$ $-4.44 \text{\AA}$	E
		D
		C
JAM NUT, 1/2-13 UNC PLATE LIFTABLE FRAME _DMENT-FCAL GLASS	STEEL/PLATED ASTM A36 STEEL MODIFY	В 6 NOTES
PARTS LIST AWINGS SHALL ALWAYS HAVE TH United States Department of Energy UNILESS OTHERWISE NOTED SHARP EDGES DRAWING UDATE		Newport News Virginia 2 /ELDMENT 1 Rev. A

Approved: 05/05/2023; E-Sign ID: 496616; Signed By: Checker: S. Worthington; Approver 1: T. Whitlatch; DCG: T. Fuell

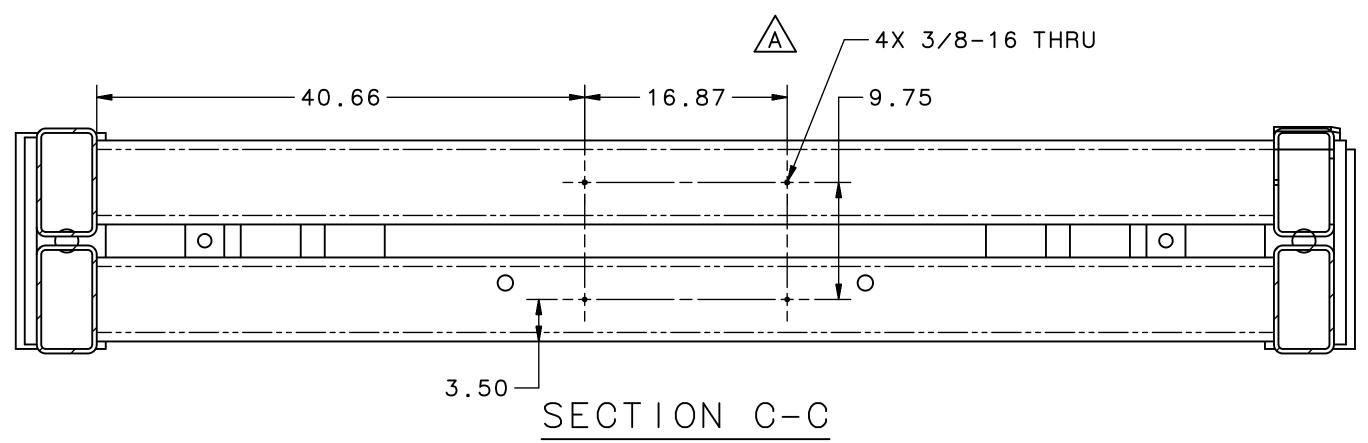
	Ö	
H		
G		
F		L. C
E		
D		
C		
В		

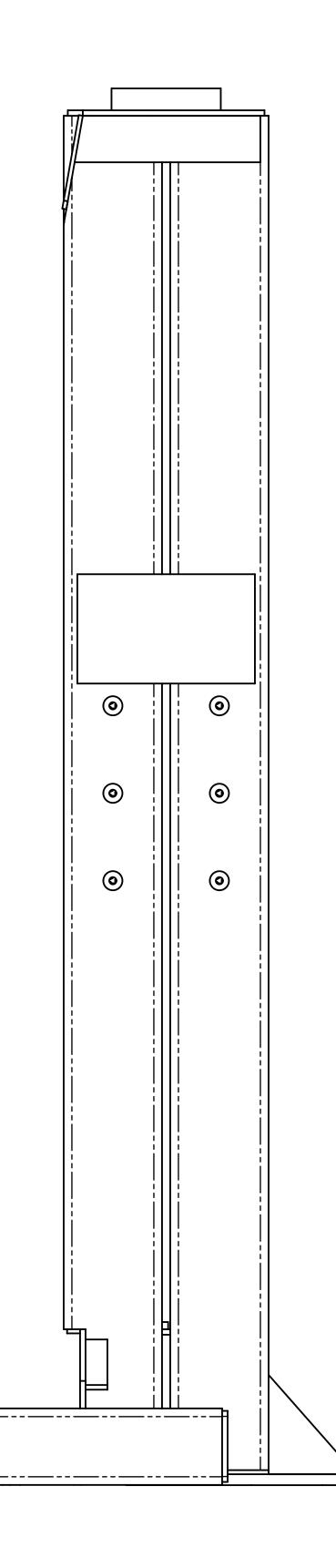
7 6

8



5





SIZE	DWG. NO.					REV.
E	dwg. no. DOO	000-01-06-	120	1		А
SCALE	1:8	used on assy no. D00000-01-06-0200	SHEET	2	OF	2